



## 5 THINGS

**Spring 2024 LCCC In-Service** 

Joe Schaffer, Laramie County Community College Tuesday, January 9<sup>th</sup>, 2024



## > No. I) Governor's Budget





### Wyoming Revenue Picture

### **Sources of Revenue in Wyoming:**

- 1. Sales and use taxes
- 4. Property taxes


2. Severance taxes

- 5. Investment income
- 3. Federal mineral royalties

### **Consensus Revenue Estimating Group (CREG) Report**

- Projects nearly \$870M surplus through 2026
- All major state revenue streams exceeding forecasts:
  - Oil and natural gas driving much of the increase.
  - Non-Mineral assessed valuations are up 17% (2022) and 14.7% (2023).
  - Of the 23 Wyoming counties, 15 experienced double-digit growth.
  - Investment earnings are higher than anticipated.
- Volatile Revenue
  - Heavily dependent on Oil prices.
  - Wyoming generally ranks in the top 5 states with the most volatile revenue sources.








### Governor's Biennial Budget

### **General Highlights**

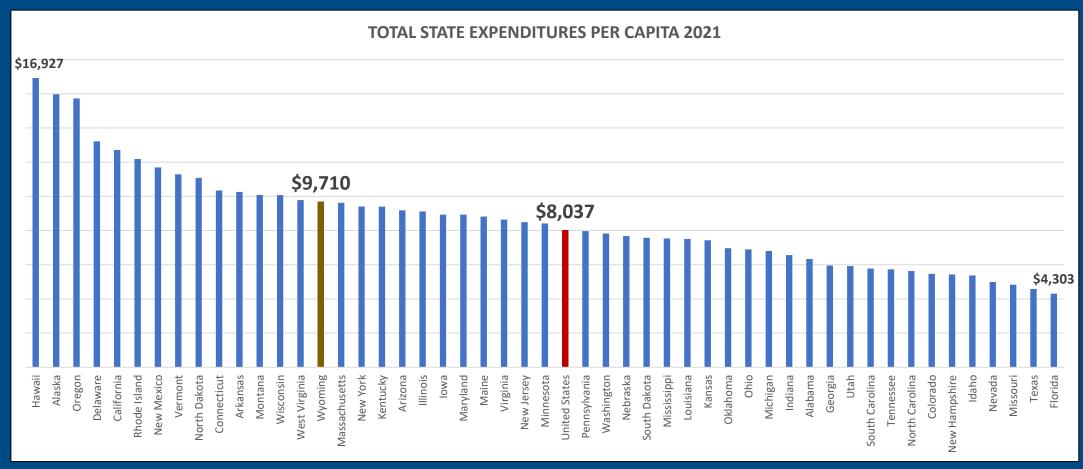
- Covers the FY25 and FY26 Fiscal Years
- Total Budget = \$9.95 Billion (up 12% from \$8.87B)
- Getting off ARPA \$330 Million back to General Fund
- Adds \$530 Million to Savings
  - \$221M to the Strategic Investments & Projects Account (SIPA)
  - \$265M Additional to the Permanent Mineral Trust Fund (PMTF)
  - \$49M to the Legislative Stabilization Reserve Account (LSRA or "Rainy Day")
- \$20 Million for Property Tax Refund Program







### Spending Problem or Savings Problem?



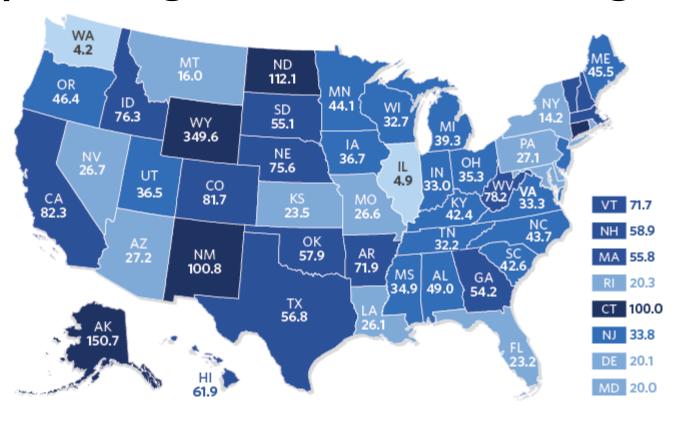
**Source:** National Association of State Budget Officers (NASBO) State Expenditure Report Fiscal 2020-2022 and the U.S. Census Bureau Resident Population Data, 2021.







### Spending Problem or Savings Problem?



30 to 49.9 days

Number of days each state could run on savings alone, 2022 estimates.

WY's Rainy-Day Fund (LSRA) is estimated to end the FY 23-24 biennium at **\$1.9 Billion.** 

**Note:** Colorado and Illinois do not have a rainy-day fund as defined by PEW, despite data reported in the NASBO survey.

**Source:** PEW Charitable Trust analysis of data from the National Association of State Budget Officers (NASBO) 2022 available at <a href="https://www.pewtrusts.org/en/research-and-analysis/articles/2022/10/18/states-build-their-reserves-amid-growing-uncertainties">https://www.pewtrusts.org/en/research-and-analysis/articles/2022/10/18/states-build-their-reserves-amid-growing-uncertainties</a>.



50 to 99.9 days

7 to 29.9 days

100 days or more



## > > No. 2) Legislative Outlook





### Big Things to Watch this Legislative Session

- Employee Compensation
  - Governor recommended \$4.875 Million for CC Employee Compensation
  - NOTE: Raises would not go into effect till July 1, 2025 (FY26)
- Funding for Inflation
  - Colleges requested \$16 million in funding to address inflation.
  - Governor recommended \$4 million ONLY for colleges w/o increases in local mill levy revenues.
- Wyoming Innovation Partnership (WIP)
  - Governor recommended \$30 million for Phase 2 and Phase 3 of WIP
  - LCCC has three Phase 2 projects (nursing, manufacturing, & computer science)
- Wyoming's Tomorrow





## Financial Assistance in WY: Merit & Need

### Hathaway Scholarship

- Traditional Age Students
- Awarded Based on Merit



### **Wyoming's Tomorrow**

- Adult Students
- Awarded Based on Need









### History of Wyoming's Tomorrow

- Spring 2018 WICHE/Lumina Higher Ed Attainment Initiative
- Fall 2018 Rediscover LCCC "Demonstration Project"
- Spring 2019 Wyoming's Tomorrow Legislative Task Force
- Fall 2021 Ellbogen Opportunity Scholarship Launches
- Spring 2022 HB31 WY's Tomorrow becomes Law, BUT...
  - Requires \$50M in an endowment to award first scholarship; received \$10M
- Spring 2023 Legislature Appropriates \$20M to WY's Tomorrow
  - Also funds \$1.25M that becomes "Kickstart Wyoming's Tomorrow" Scholarship
  - These funds have all been awarded







### Wyoming's Tomorrow – Looking Ahead

- Needs \$20M more in the Endowment Governor <u>did not</u> recommend doing this in his budget.
- Governor did recommend \$2.5M for additional Kickstart Wyoming's Tomorrow scholarship funding.
- Should get support in the House, likely opposition in the Senate.

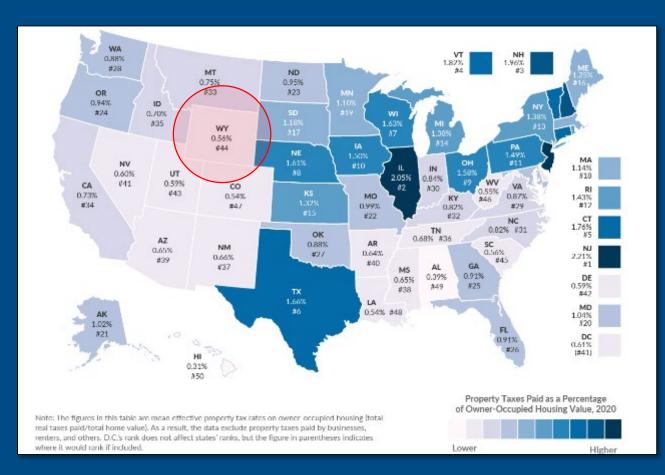
Not a Community College Priority... It's a State Priority!







### Property Tax Relief Considerations



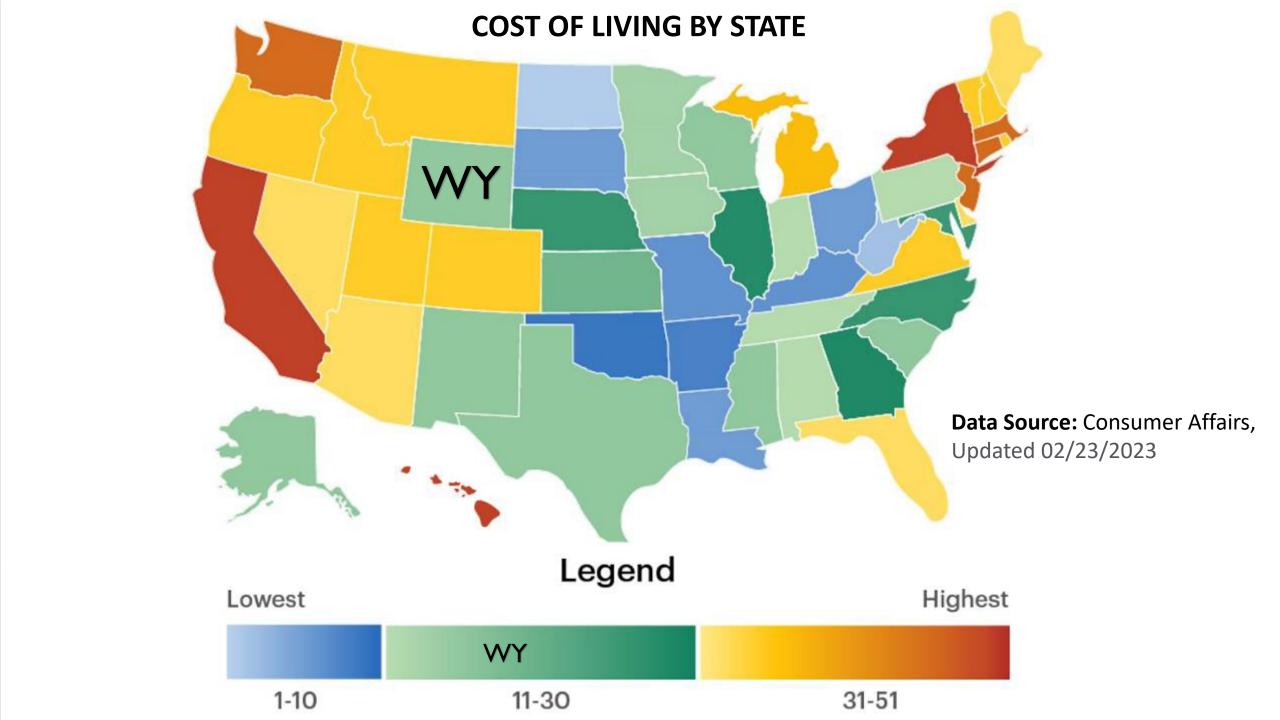
## Notes about Property Taxes in Wyoming:

- Low tax burden (44<sup>th</sup> in US).
- Lower states have other taxes WY does not.
- Property taxes have increased.
- Property taxes are only used locally.
- Nearly 1/3 of college funding.

Source: Tax Foundation's Analysis of data from the US Census Bureau's American Community Survey 2020.







## > No. 3) LCCC Exterior Renewal





### Exterior Renewal Project

#### Challenges with pre-cast concrete construction:

- Not attractive
- Largely, all boxes of similar height & color
- Difficulty discerning one building from another
- Requires significant maintenance to maintain durability
- Not energy efficient
- Deterioration of building foundations

#### **Benefits of Exterior Renewal**

- Enhanced long-term durability and minimizes maintenance
- Energy efficient building envelope
- Enhanced physical features
- Mixed material usage
- Transforms campus aesthetics









### Exterior Renewal Project







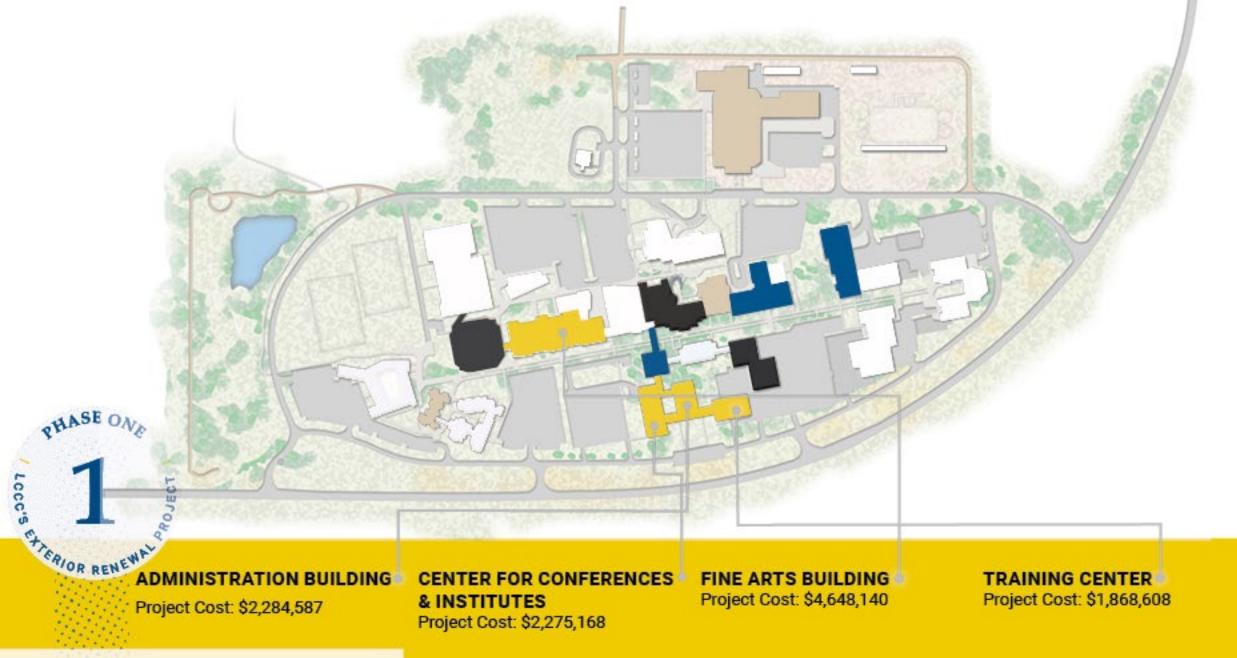


### Advanced Manufacturing & Materials Center









PHASE 1 - ESTIMATED COST \$11,798,836



AUTOMOTIVE TECH
 Project Cost: \$3,658,388

SCIENCE CENTER
 Project Cost: \$4,045,849

 COMMUNITY COLLEGE CENTER Project Cost: \$3,626,128

PHASE 2 - ESTIMATED COST \$11,330,364



CAREER & TECH ED
 Project Cost: \$2,986,695

ARP BUILDING
 Project Cost: \$3,592,125

EDUCATION & ENRICHMENT CENTER
 Project Cost: \$2,636,550

PHASE 3 - ESTIMATED COST \$9,215,370



CROSSROADS BUILDING
Project Cost: \$3,519,759

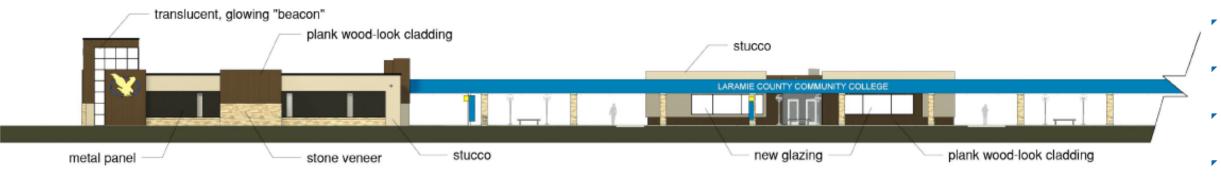
• FOUNDATION HALL Project Cost: \$2,472,638

• AG BUILDING & ARENA Project Cost: \$7,000,000

PHASE 4 – ESTIMATED COST \$12,992,397

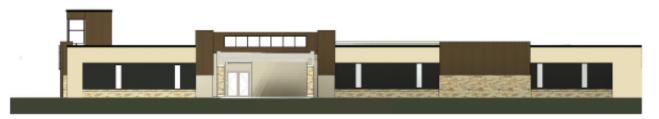


### CCI Building Concept



#### SOUTH ELEVATION - Center for Conferences and Institutes, Administration

1" = 20'-0"



#### **EAST ELEVATION - Center for Conferences**

1" = 20'-0"





### Key Milestones

- January In-Service Update to Campus on Progress
- CCI Final Design & Draft Exterior Renewal Master Plan
  - February Town Hall Architect to Present
  - February 21<sup>st</sup> –Board of Trustees Meeting
  - February 26<sup>th</sup> College Council Meeting
- June Construction Start on CCI, Completion by October
- Onto the Next Building (most likely the Training Center)





## > > No. 4) Enrollment Update





### Community College Trends

#### **National Trends**

- Community college enrollment -12% 2019-22
- 2023 fall: 0.5% growth since fall of 2022
  - Driven primarily by dual credit enrollments

#### **Wyoming Trends**

- Community college enrollment -6% 2019-22
- 2023 fall: 1% growth since fall of 2022

### WY community colleges 2023 Change in Fall Enrollment:

Casper: 1%

Central: 9%

Eastern: 2%

**LCCC: 7%** 

Northwest: -4%

**NWCCD:** -9%

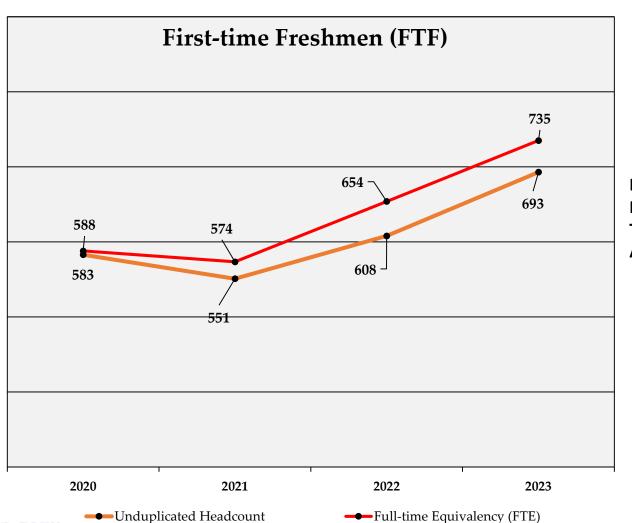
Western: 4%







### LCCC Fall 2023 First-time Freshmen



First-time Freshmen Headcount +18.87%
First-time Freshman FTE is +25%
Total FTE is +8.58%
Average Credit Load for Fall 23 = 12.73 credits





### Wyoming Spring Enrollment Outlook

 Wyoming community college 2024 spring enrollment\* is up 4% over spring 2023.

WY community colleges
2024 Change in Spring Enrollment:

Casper: 1%

Central: 5%

Eastern: -25%

**LCCC: 15%** 

Northwest: -4%

NWCCD: 3%

Western: 11%





### Continuing Student Trends at LCCC

**Continuing Student**: a student who was enrolled in credit courses at LCCC in the previous term (excluding summer).

- **Spring 2023**: 4% growth over 2022
- Spring 2024: 8% growth over 2023

Students Are Choosing To Stay Enrolled At LCCC At Greater Rates!





## > > No. 5) Unlocking Opportunity



A nationwide

network

committed to

post-graduation

success

## UNLOCKING OPPORTUNITY

aspen institute

CCRC COMMUNITY COLLEGE RESEARCH CENTER





### **Evolution of the Community Colleges**

COMMUNITY COLLEGE COMMUNITY COLLEGE COMMUNITY COLLEGE 3.0

Completion

Access

Post-College Success

Completion

Access



Access





## Framework for Student Success

## CC | .0 Access to College

- Students Enroll
- Enrollment Reflects Service Area
- Students have Equitable
   Access to Programs of Value

## CC 2.0 Success in College

- Students get on Paths
- Students stay on Paths
- Students Learn
- Students Complete



## CC 3.0 Success After College

- Students get good jobs
- Students transfer and attain bachelor's degree
- Disadvantaged Students find Equity in Transfer and Workforce Outcomes









### Three Pillars of LCCC Unlocking

- 1. We desire to have more students graduate from programs leading to post-completion success.
- 2. We desire to have effective transfer for students enrolled in programs designed to do so.
- 3. We desire to have equity in the outcomes of those graduates.







### Unlocking @ LCCC



## Strengthen the Program Portfolio

- 1. Clear Transfer Pathways
- 2. Value-Added Student Paths in the HSW Pathway
- 3. Pathways-Aligned, Equitable Dual and Concurrent Enrollment

## Strengthen Supports to Enter & Complete High-Value Programs

- 4. Individualized Success Plan
- 5. STRT 1000 Reboot
- 6. Student-Focused Course Scheduling

## A Unique Experience, to Develop Unique Graduates

7. The LCCC Student Experience







### Roles and Responsibilities in UO

- <u>Steering Committee</u> A shared governance group formed to advise on Unlocking Opportunity efforts, be a conduit to and from areas of influence on campus, and keep others informed on activities and progress.
- <u>Charter Teams</u> A small group of individuals (8-10) assigned with the work of developing and implementing the "how" of a strategic priority.
- <u>Co-Leads</u> Interdisciplinary individuals with the responsibility and authority to lead the work of a Charter Team.
- <u>Subject Matter Experts</u> Individuals, internal or external to LCCC, with specific expertise who are engaged intermittently to assist the work of a Charter Team.







## Roles and Responsibilities in UO

- <u>Consultants</u> LCCC stakeholders (mainly faculty, staff, and students) who are engaged to review and provide feedback on the concepts, progress, and products of Charter Teams.
- <u>Project Coordinators</u> Individuals assigned to a Strategic Priority to assist Charter Teams in the use of LCCC's project management process.
- Executive Sponsor President's Cabinet member assigned to a strategic priority with the ultimate responsibility for ensuring success of the Charter Team by offering guidance, removing barriers, resolving conflicts, or providing resources.
- <u>Communications Team</u> A group responsible for communicating, promoting, and celebrating our work associated with Unlocking Opportunity.







### Clear Transfer Pathways



Jen DeRouchey



Damien Kortum



Jeff Shmidl

#### **Charter Team Members**

- Joel Funk
- Tyrell Garton
- Gavin Martin
- Ron Medina
- Renee Nelson
- Danielle Jessen-Ryan
- Caroline Soules
- UW Representation (Identified by President Schaffer)

**Project Coordinator:** Linda Herget

**Executive Sponsor:** Kari Brown-Herbst







### Value-Added Paths in HSW Pathway



Kaycie Kilmurray



Bryan Wilson

#### **Charter Team Members**

- Alex Barker
- Carole Boughton
- Jill Koslosky
- Jennifer Markus
- Starla Mason
- Jamie McKim
- Danielle Opp
- Marie Yearling

**Project Coordinator:** Morgan Koenig

**Executive Sponsor:** Kari Brown-Herbst







### Pathways-Aligned, Equitable Dual/Concurrent



**Blake Paintner** 



Jill Stringer

#### **Charter Team Members**

- Chelsea Felton
- Hollie Galluzo
- Rakhshi Hamid
- Janna Kestner
- Jo McGuire
- Nola Rocha
- K-12 Partners (Identified by President Schaffer)

**Project Coordinator:** Nola Rocha

**Executive Sponsor:** Lisa Trimble







### Individualized Success Plans



Alli McCowen



Katie Shockley

#### **Charter Team Members**

- Jenna Groendal
- Courtney Sutcliffe
- Josh Thien
- K.D. Thurman
- Melissa Williams
- TBD

Project Coordinator: Alli McCown

**Executive Sponsor:** Melissa Stutz





### Strategies (STRT) 1000 Reboot



Meghan Kelly



Trent Morell

#### **Charter Team Members**

- Caleb Perriton
- Thyra Page
- Maggie Swanger
- Ian Caldon
- Nicole Beumer
- Tyler Garrison
- Bret Zerger
- Taylor Guerra

**Project Coordinator:** Jennifer McCartney

**Executive Sponsor:** Joe Schaffer







### Student-Focused Scheduling



Sheridan Hansen



**Stacy Maestas** 

### **Charter Team Members**

- Janine Bangerter
- Joe Gricar
- Erin Nitschke
- Ashleigh Ralls
- Shereen Watson
- Melanie Young
- Shannon Zavorka

**Project Coordinator:** Chad Marley

**Executive Sponsor:** Chad Marley







### The LCCC Student Experience



Amanda Brown



Jennie Hedrick



Justine Essex

#### **Charter Team Members**

- Dave Curry
- Kacee Hansen
- Melissa Nelson
- Angie Parks
- Mike Uribe
- Scott VanHorn
- Ami Wangeline

**Project Coordinator:** Julie Gerstner

**Executive Sponsor:** Joe Schaffer





## >

## LCCC Communications Team



**Justin Joiner** 



James Miller

### **Team Members**

Amanda Ramsey, Laura Partridge, others TBD







### Unlocking Opportunity Phases

Phase 1: Engagement – March 2023 to December 2023

Phase 2: Planning & Design – January 2024 to December 2024

Phase 3: Implementation – January 2025 to Summer 2025

Phase 4: Launch – Fall 2025

**Evaluation** – 2025 through 2028







# Thank You! Have a Great Semester

